

STATE OF OKLAHOMA OFFICE OF THE STATE AUDITOR & INSPECTOR

H
O
R
S
E

REMINGTON PARK THOROUGHBRED RACE MEETING

AUGUST 4, 2006 THROUGH NOVEMBER 28, 2006

R A C I N G



A U D I T

JEFF A. McMahan, CFE
OKLAHOMA STATE AUDITOR & INSPECTOR

OKLAHOMA HORSE RACING COMMISSION
STATISTICAL REPORT OF OPERATIONS
REMINGTON PARK – THOROUGHBRED RACE MEETING
AUGUST 4, 2006 THROUGH NOVEMBER 28, 2006

Jeff A. McMahan State Auditor and Inspector

January 22, 2007

TO THE MEMBERS OF THE OKLAHOMA HORSE RACING COMMISSION

Transmitted herewith is the Statistical Report of Operations for Remington Park – Thoroughbred Race Meeting August 4, 2006 through November 28, 2006, which is the result of our monitoring and data accumulation.

We wish to take this opportunity to express our appreciation for the assistance and cooperation extended to our office during this time.

The Office of the State Auditor and Inspector is committed to serve the public interest by providing independent oversight and to issue reports that serve as a management tool to the state to ensure a government which is accountable to the people of the State of Oklahoma.

Sincerely,

JEFF A. McMAHAN

State Auditor and Inspector

OKLAHOMA HORSE RACING COMMISSION STATISTICAL REPORT OF OPERATIONS REMINGTON PARK – THOROUGHBRED RACE MEETING AUGUST 4, 2006 THROUGH NOVEMBER 28, 2006

TABLE OF CONTENTS

	Page
STATE AUDITOR AND INSPECTOR LETTER	ii
INTRODUCTORY COMMENTS	iii
DISTRIBUTION SUMMARY OF NET WAGERED	2
DISTRIBUTION SUMMARY OF NET WAGERED - LIVE DAYS	3
DISTRIBUTION SUMMARY OF NET WAGERED - SIMULCAST DAYS	4
DISTRIBUTION SUMMARY OF NET WAGERED - GUEST FACILITIES	5
NET WAGERED BY POOL	6
NET WAGERED BY BREED	7
NUMBER OF RACES BY BREED	8
OTHER STATISTICAL INFORMATION	9
PRIOR YEAR COMPARISON OF DISTRIBUTION SUMMARY OF NET WAGERED	10
PRIOR YEAR COMPARISON OF NET WAGERED BY POOL	11
PRIOR YEAR COMPARISON OF NET WAGERED BY BREED	12
PRIOR YEAR COMPARISON OF NUMBER OF RACES BY BREED	13
PRIOR YEAR COMPARISON OF OTHER STATISTICAL INFORMATION	14
Endnotes	15
Appendix	16



Jeff A. McMahan State Auditor and Inspector

TO THE MEMBERS OF THE OKLAHOMA HORSE RACING COMMISSION

We compiled the information presented in this report from the statistical data obtained from the American Tote Company located at Remington Park for the Thoroughbred Race Meeting for August 4, 2006 through November 28, 2006.

We were not engaged to perform an audit in accordance with generally accepted auditing standards, the objective of which would be the expression of an opinion on specified elements or accounts. Accordingly, we do not express such an opinion. This report relates only to the procedures specified above and does not extend to any financial statements of the racetracks taken as a whole.

In planning and performing these procedures, we considered the internal control structure of the pari-mutuel departments; however, our procedures were substantially less in scope than the procedures we would have applied if we had been engaged to express an opinion on the internal control. Accordingly, we do not express an opinion on their internal control structure.

Sincerely,

DEFPA. MCMAHAN

State Auditor and Inspector

January 18, 2007

INTRODUCTORY COMMENTS

Statistical data and information contained herein are for presentation purposes only. Summations may differ due to rounding.

Statistical data compiled for this report is presented as a summary of wagers (handle), distribution of fees, commissions, and purses for each race meeting by association or fair. This compilation of statistical data does not purport to replace any association or independent auditor's end-of-meet conclusions.

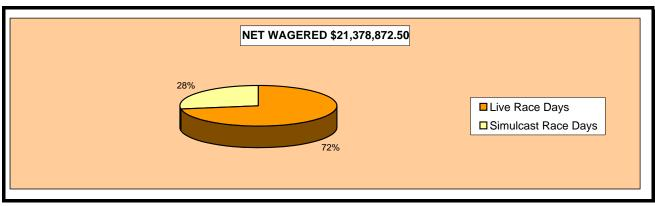
Data contained in this report was compiled from the American Tote Company located at Remington Park.

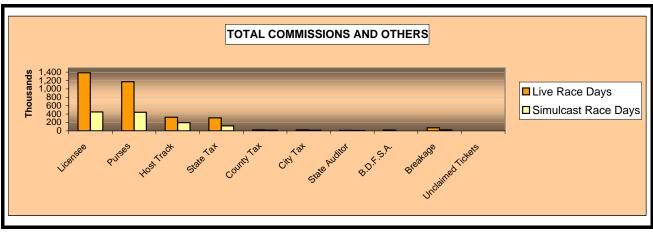
Reference notes behind titles (See Note) indicate clarifying data in the Endnotes of this report.

A glossary of report terms, titles, and headings can be found in the Appendix.

OKLAHOMA HORSE RACING COMMISSION STATISTICAL REPORT OF OPERATIONS REMINGTON PARK - THOROUGHBRED RACE MEETING DISTRIBUTION SUMMARY OF NET WAGERED AUGUST 4, 2006 THROUGH NOVEMBER 28, 2006

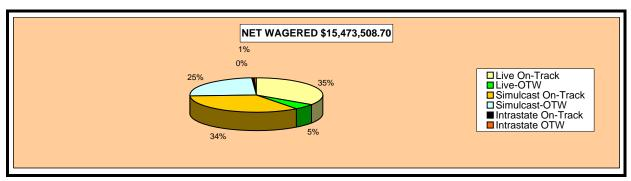
	Live Days	Simulcast Days	Total	Guest Facilities (See Note 1)	Grand Total
NET WAGERED	\$15,473,508.70	\$5,905,363.80	\$21,378,872.50	\$53,259,699.59	\$74,638,572.09
COMMISSIONS:					
Licensee	1,386,368.70	450,938.60	1,837,307.30	836,201.62	2,673,508.92
Purses	1,171,064.99	442,263.61	1,613,328.60	603,841.87	2,217,170.47
Host Track	324,924.96	194,959.38	519,884.34	0.00	519,884.34
State Tax	309,470.15	118,107.38	427,577.53	150,641.01	578,218.54
County Tax (See Note 4)	21,416.91	13,535.36	34,952.27	0.00	34,952.27
City Tax (See Note 4)	21,416.91	13,535.36	34,952.27	0.00	34,952.27
State Auditor	10,063.47	5,883.04	15,946.51	0.00	15,946.51
Breeding Development Fund					
Special Account (B.D.F.S.A.)	17,185.44	73.77	17,259.21	25,308.87	42,568.08
OTHERS:					
Breakage	73,393.08	22,643.35	96,036.43	0.00	96,036.43
Unclaimed Tickets (See Note 3)	0.00	0.00	0.00	0.00	0.00
Cholamba Holicia (Coo Holic c)	0.00	0.00	0.00	0.00	0.00
TOTAL COMMISSIONS					
AND OTHERS:	3,335,304.61	1,261,939.86	4,597,244.46	\$1,615,993.37	\$6,213,237.83
NET PAID TO THE PUBLIC	\$12,138,204.09	\$4,643,423.94	\$16,781,628.04		

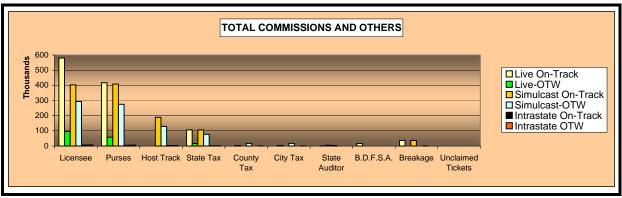




OKLAHOMA HORSE RACING COMMISSION STATISTICAL REPORT OF OPERATIONS REMINGTON PARK - THOROUGHBRED RACE MEETING DISTRIBUTION SUMMARY OF NET WAGERED-LIVE DAYS AUGUST 4, 2006 THROUGH NOVEMBER 28, 2006

			Live D	ays			
	Live	Э	Simul	cast	Intras	state	Grand
	On-Track	OTW	On-Track	OTW	On-Track	OTW	Total
NET WAGERED	\$5,337,483.90	\$822,841.50	\$5,304,154.20	\$3,846,301.70	\$72,557.50	\$90,169.90	\$15,473,508.70
COMMISSIONS:							
Licensee	579,875.42	95,340.96	403,158.55	293,789.32	6,599.12	7,605.33	1,386,368.70
Purses	417,202.67	58,659.76	408,462.53	275,290.03	4,994.90	6,455.10	1,171,064.99
Host Track	0.00	0.00	189,182.17	129,233.69	2,902.30	3,606.80	324,924.96
State Tax	106,749.68	16,456.83	106,083.06	76,926.03	1,451.15	1,803.40	309,470.15
County Tax	0.00	3,702.79	0.00	17,308.36	0.00	405.76	21,416.91
City Tax	0.00	3,702.79	0.00	17,308.36	0.00	405.76	21,416.91
State Auditor	0.00	822.84	5,304.15	3,846.30	0.00	90.17	10,063.47
Breeding Development Fund							
Special Account (B.D.F.S.A.)	16,942.19	0.00	0.00	0.00	243.25	0.00	17,185.44
OTHERS:							
Breakage	36,119.25	0.00	36,642.15	0.00	631.68	0.00	73,393.08
Unclaimed Tickets	0.00	0.00	0.00	0.00	0.00	0.00	0.00
TOTAL COMMISSIONS							
AND OTHERS:	1,156,889.21	178,685.97	1,148,832.61	813,702.09	16,822.40	20,372.33	3,335,304.61
NET PAID TO THE PUBLIC	\$4,180,594.69	\$644,155.54	\$4,155,321.59	\$3,032,599.61	\$55,735.10	\$69,797.57	\$12,138,204.09

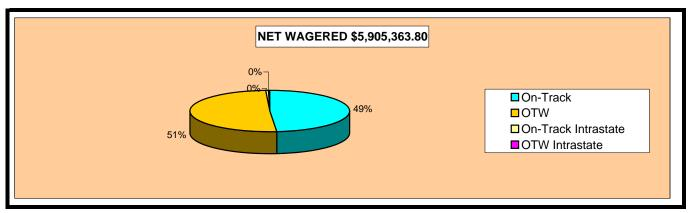


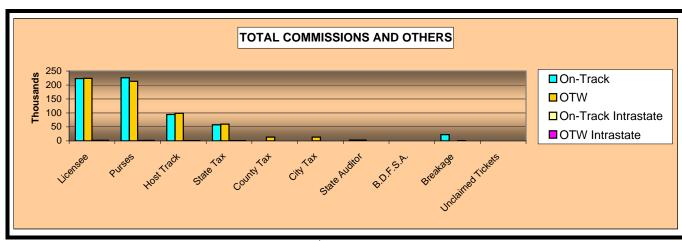


OKLAHOMA HORSE RACING COMMISSION STATISTICAL REPORT OF OPERATIONS

REMINGTON PARK - THOROUGHBRED RACE MEETING DISTRIBUTION SUMMARY OF NET WAGERED-SIMULCAST DAYS AUGUST 4, 2006 THROUGH NOVEMBER 28, 2006

		Simulcas	t Days		
	Simulca	st	Intrasta	ate	Grand
	On-Track	OTW	On-Track	OTW	Total
NET WAGERED	\$2,875,186.30	\$2,985,608.20	\$22,319.30	\$22,250.00	\$5,905,363.80
COMMISSIONS:					
Licensee	222,964.78	223,981.01	1,998.57	1,994.24	450,938.60
Purses	225,840.70	213,340.68	1,503.41	1,578.82	442,263.61
Host Track	94,401.13	98,775.48	892.77	890.00	194,959.38
State Tax	57,503.81	59,712.18	446.39	445.00	118,107.38
County Tax	0.00	13,435.24	0.00	100.13	13,535.36
City Tax	0.00	13,435.24	0.00	100.13	13,535.36
State Auditor	2,875.19	2,985.61	0.00	22.25	5,883.04
Breeding Development Fund					
Special Account (B.D.F.S.A.)	0.00	0.00	73.77	0.00	73.77
OTHERS:					
Breakage	22,478.39	0.00	164.96	0.00	22,643.35
Unclaimed Tickets	0.00	0.00	0.00	0.00	0.00
TOTAL COMMISSIONS					
AND OTHERS:	\$626,064.00	\$625,665.43	\$5,079.87	\$5,130.56	\$1,261,939.86
NET PAID TO THE PUBLIC	\$2,249,122.30	\$2,359,942.77	\$17,239.43	\$17,119.44	\$4,643,423.94

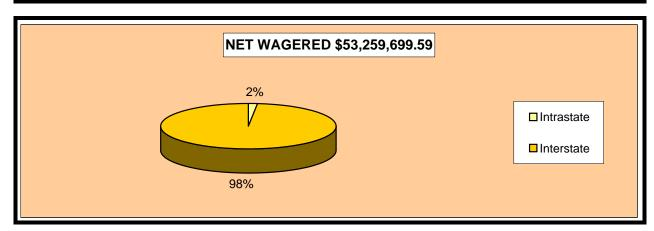


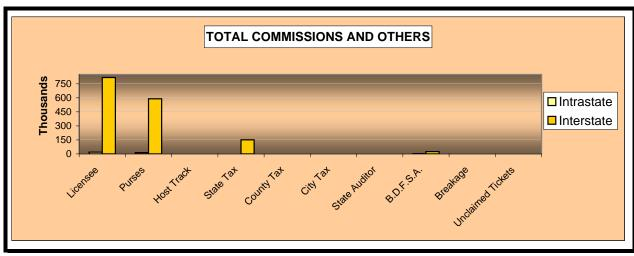


OKLAHOMA HORSE RACING COMMISSION STATISTICAL REPORT OF OPERATIONS

REMINGTON PARK - THOROUGHBRED RACE MEETING DISTRIBUTION SUMMARY OF NET WAGERED-GUEST FACILITIES AUGUST 4, 2006 THROUGH NOVEMBER 28, 2006

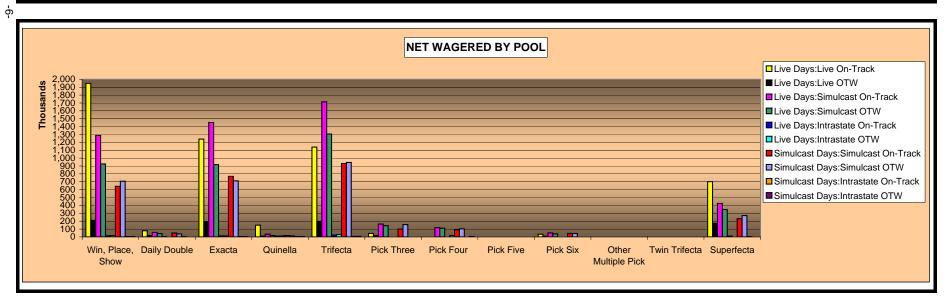
	Guest Fa (See N		Grand
	Intrastate	Interstate	Total
NET WAGERED	\$830,271.70	\$52,429,427.89	\$53,259,699.59
COMMISSIONS:			
Licensee	18,881.46	817,320.16	836,201.62
Purses	13,736.49	590,105.38	603,841.87
Host Track	0.00	0.00	0.00
State Tax	0.00	150,641.01	150,641.01
County Tax	0.00	0.00	0.00
City Tax	0.00	0.00	0.00
State Auditor	0.00	0.00	0.00
Breeding Development Fund			
Special Account (B.D.F.S.A.)	585.60	24,723.27	25,308.87
OTHERS:			
Breakage	0.00	0.00	0.00
Unclaimed Tickets	0.00	0.00	0.00
Officialifica Florets	0.00	0.00	0.00
TOTAL COMMISSIONS			
AND OTHERS:	\$33,203.55	\$1,582,789.82	\$1,615,993.37





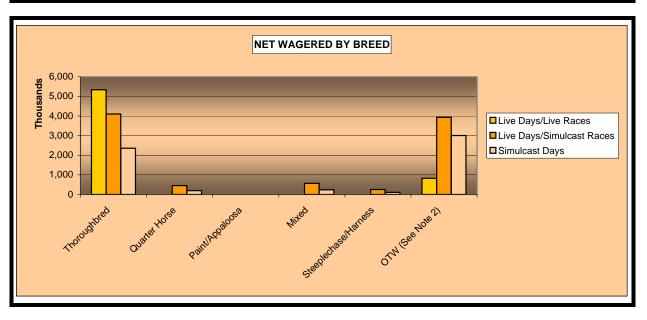
OKLAHOMA HORSE RACING COMMISSION STATISTICAL REPORT OF OPERATIONS REMINGTON PARK - THOROUGHBRED RACE MEETING NET WAGERED BY POOL AUGUST 4, 2006 THROUGH NOVEMBER 28, 2006

			Live I	Days				Simulca	st Days				
	Live R	aces	Simulcast	Races	Intrast	ate	Simulcas	st Races	Intras	tate	Tot	al	Grand
	On-Track	OTW	On-Track	OTW	On-Track	OTW	On-Track	OTW	On-Track	OTW	On-Track	OTW	Total
Win, Place, Show	\$1,949,044	\$209,103	\$1,287,886	\$925,730	\$13,765	\$16,181	\$642,279	\$706,930	\$4,527	\$3,186	\$3,897,501	\$1,861,130	\$5,758,631
Daily Double	77,823	17,400	57,070	41,245	1,704	360	49,319	36,852	723	44	186,639	95,901	282,540
Exacta	1,241,821	188,291	1,452,740	917,829	13,196	12,602	768,061	711,817	4,651	2,366	3,480,469	1,832,905	5,313,374
Quinella	148,982	11,339	34,268	16,995	9,859	12,975	16,985	11,926	3,376	2,813	213,470	56,048	269,518
Trifecta	1,140,376	196,607	1,714,270	1,305,552	22,666	30,863	932,332	945,424	6,425	7,447	3,816,069	2,485,893	6,301,962
Pick Three	44,064	17,310	163,040	142,424	0	0	99,998	156,354	0	0	307,102	316,088	623,190
Pick Four	0	0	117,986	110,311	0	16,933	90,274	102,040	0	6,180	208,259	235,464	443,723
Pick Five	0	0	0	0	0	0	0	0	0	0	0	0	0
Pick Six	33,454	8,796	51,219	38,098	0	0	44,516	42,851	0	0	129,188	89,745	218,933
Other Multiple Pick	0	0	0	0	0	0	0	0	0	0	0	0	0
Twin Trifecta	0	0	0	0	0	0	225	0	0	0	225	0	225
Superfecta	701,920	173,996	425,676	348,118	11,368	256	231,199	271,414	2,617	215	1,372,780	793,997	2,166,777
				••••	•			•	*****		.		
NET WAGERED	\$5,337,484	\$822,842	\$5,304,154	\$3,846,302	\$72,558	\$90,170	\$2,875,186	\$2,985,608	\$22,319	\$22,250	\$13,611,701	\$7,767,171	\$21,378,873



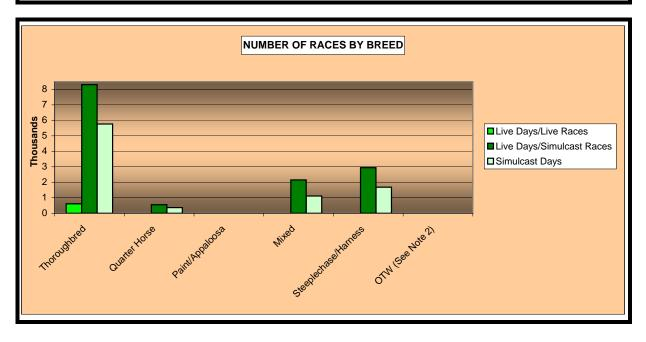
OKLAHOMA HORSE RACING COMMISSION STATISTICAL REPORT OF OPERATIONS REMINGTON PARK - THOROUGHBRED RACE MEETING NET WAGERED BY BREED AUGUST 4, 2006 THROUGH NOVEMBER 28, 2006

	Live Days Live Simulcast Races Races		Simulcast Days	Total Live Races	Total Simulcast Races	Grand Total
Thoroughbred	\$5,337,484	\$4,103,715	\$2,357,535	\$5,337,484	\$6,461,250	\$11,798,734
Quarter Horse	0	452,917	195,661	0	648,578	648,578
Paint/Appaloosa	0	0	0	0	0	0
Mixed	0	567,258	237,980	0	805,238	805,238
Steeplechase/Harness	0	252,822	106,330	0	359,152	359,152
OTW (See Note 2)	822,842	3,936,472	3,007,858	822,842	6,944,330	7,767,171
				_	_	
NET WAGERED	\$6,160,325	\$9,313,183	\$5,905,364	\$6,160,325	\$15,218,547	\$21,378,873



OKLAHOMA HORSE RACING COMMISSION STATISTICAL REPORT OF OPERATIONS REMINGTON PARK - THOROUGHBRED RACE MEETING NUMBER OF RACES BY BREED AUGUST 4, 2006 THROUGH NOVEMBER 28, 2006

	Live	Days Simulcast	Simulcast	Total Live	Total Simulcast	Grand
	Races	Races	Days	Races	Races	Total
Thoroughbred	608	8,310	5,769	608	14,079	14,687
Quarter Horse	0	552	369	0	921	921
Paint/Appaloosa	0	0	0	0	0	0
Mixed	0	2,156	1,118	0	3,274	3,274
Steeplechase/Harness	0	2,944	1,686	0	4,630	4,630
OTW (See Note 2)	0	0	0	0	0	0
NET WACEDED	608	12.062	0.040	608	22.004	22 542
NET WAGERED	608	13,962	8,942	608	22,904	23,512



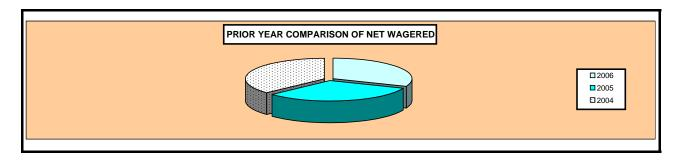
OKLAHOMA HORSE RACING COMMISSION STATISTICAL REPORT OF OPERATIONS REMINGTON PARK - THOROUGHBRED RACE MEETING OTHER STATISTICAL INFORMATION AUGUST 4, 2006 THROUGH NOVEMBER 28, 2006

	Live Days (See Note 5)	Simulcast Days (See Note 5)	Race Meeting Totals/Averages
Net Wagered	\$15,473,509	\$5,905,364	\$21,378,873
Attendance	326,845	122,325	449,170
Average Daily Attendance	4,807	2,496	3,839
Number of Race Days	68	49	117
Average Daily Handle	227,551.60	120,517.63	182,725.41
Average Daily Wagered Per Capita	47.34	48.28	47.60
LIVE RACES			
Average Wagered Per Race: Thoroughbred	8,778.76	0.00	8,778.76
Quarter Horse	0.00	0.00	0.00
Paint/Appaloosa	0.00	0.00	0.00
Mixed Steeplechase/Harness	0.00 0.00	0.00 0.00	0.00 0.00
OTW	1,353.36	0.00	1,353.36
Average Races Per Day			
Thoroughbred	8.94	0.00	8.94
Quarter Horse	0.00	0.00	0.00
Paint/Appaloosa Mixed	0.00 0.00	0.00 0.00	0.00 0.00
Steeplechase/Harness	0.00	0.00	0.00
OTW	8.94	0.00	8.94
SIMULCAST RACES			
Average Wagered Per Race: Thoroughbred	493.83	408.66	458.93
Quarter Horse	493.63 820.50	530.25	704.21
Paint/Appaloosa	0.00	0.00	0.00
Mixed	263.11	212.86	245.95
Steeplechase/Harness	85.88	63.07	77.57
OTW	281.94	336.37	303.19
Average Races Per Day			
Thoroughbred	122.21	117.73	120.33
Quarter Horse	8.12	7.53	7.87
Paint/Appaloosa Mixed	0.00 31.71	0.00 22.82	0.00 27.98
Steeplechase/Harness	43.29	22.62 34.41	39.57
OTW OTW	205.32	182.49	195.76
Federal Income Tax Withheld	\$36,381	\$158,913	\$195,294
State Income Tax Withheld	\$5,816	\$5,877	\$11,693

OKLAHOMA HORSE RACING COMMISSION STATISTICAL REPORT OF OPERATIONS

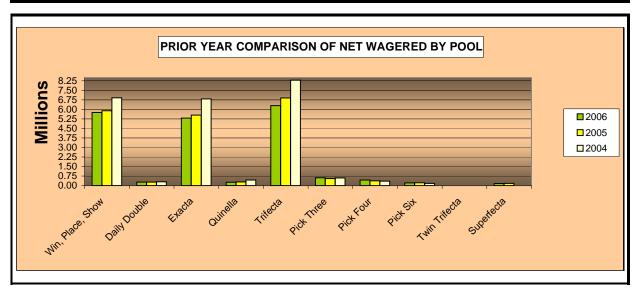
REMINGTON PARK - THOROUGHBRED RACE MEETING PRIOR YEAR COMPARISON - DISTRIBUTION SUMMARY OF NET WAGERED AUGUST 4, 2006 THROUGH NOVEMBER 28, 2006

	2006	2005	2004	2006 to 2005 Increase (Decrease)	% Change	2005 to 2004 increase (Decrease)	% Change
NET WAGERED	\$21,378,873	\$22,033,116	\$25,336,934	(\$654,243)	-3%	(\$3,303,818)	-13%
COMMISSIONS:							
Licensee	2,673,508.92	2,426,596.80	2,494,392.60	246,912.12	10%	(67,795.80)	-3%
Purses	2,217,170.47	2,084,053.64	2,180,093.12	133,116.83	6%	(96,039.48)	-4%
Host Track	519,884.34	569,397.99	664,019.96	(49,513.65)	-9%	(94,621.97)	-14%
State Tax	578,218.54	544,936.67	573,379.15	33,281.87	6%	(28,442.48)	-5%
County Tax (See Note 4)	34,952.27	34,340.57	40,835.14	611.70	2%	(6,494.57)	-16%
City Tax (See Note 4)	34,952.27	34,340.57	40,835.14	611.70	2%	(6,494.57)	-16%
State Auditor	15,946.51	17,442.14	20,184.57	(1,495.63)	-9%	(2,742.43)	-14%
Breeding Development Fund							
Special Account	42,568.08	32,080.29	27,912.29	10,487.79	33%	4,168.00	15%
OTHERS:							
Breakage	96,036.43	103,305.44	123,229.42	(7,269.01)	-7%	(19,923.98)	-16%
Unclaimed Tickets	0.00	0.00	0.00	0.00	0%	0.00	0%
TOTAL COMMISSIONS AND							
OTHERS	6,213,237.83	5,846,494.10	6,164,881.39	366,743.73	6.27%	(318,387.29)	-5%
TOTAL COMMISSIONS							
RECEIVED FROM GUEST							
FACILITIES	1,615,993.37	711,906.47	605,006.36	904,086.90	127.00%	106,900.11	18%
NET PAID TO THE PUBLIC	\$22,994,865.9	\$22,745,022.1	25,941,940.4	249,843.80	1.10%	(\$3,196,918.29)	-12%



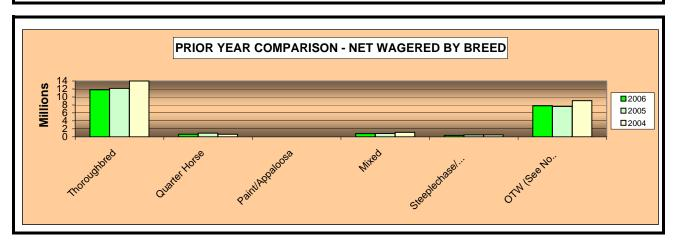
OKLAHOMA HORSE RACING COMMISSION STATISTICAL REPORT OF OPERATIONS REMINGTON PARK - THOROUGHBRED RACE MEETING PRIOR YEAR COMPARISON - NET WAGERED BY POOL AUGUST 4, 2006 THROUGH NOVEMBER 28, 2006

	2006	2005	2004	2006 to 2005 Increase (Decrease)	% Change	2005 to 2004 increase (Decrease)	% Change
Win, Place, Show	\$5,758,631	\$5,898,585	\$6,919,233	(\$139,954)	-2%	(\$1,020,648)	-15%
Daily Double	282,540	270,807	299,249	11,733	4%	(28,442)	-10%
Exacta	5,313,374	5,551,607	6,829,050	(238,233)	-4%	(1,277,443)	-19%
Quinella	269,518	284,835	446,585	(15,317)	-5%	(161,750)	-36%
Trifecta	6,301,962	6,897,384	8,302,085	(595,422)	-9%	(1,404,701)	-17%
Pick Three	623,190	558,700	609,696	64,490	12%	(50,996)	-8%
Pick Four	443,723	377,800	351,771	65,923	17%	26,029	7%
Pick Five	0	0	0	0	0%	0	0%
Pick Six	218,933	224,421	176,080	(5,488)	-2%	48,341	27%
Other Multiple Pick	0	0	0	0	0%	0	0%
Twin Trifecta	225	1,778	1,348	(1,553)	-87%	430	32%
Superfecta	2,166,777	1,967,198	1,401,837	199,579	10%	565,361	40%
NET WAGERED	\$21,378,873	\$22,033,115	\$25,336,934	(\$654,243)	-3%	(\$3,303,819)	-13%



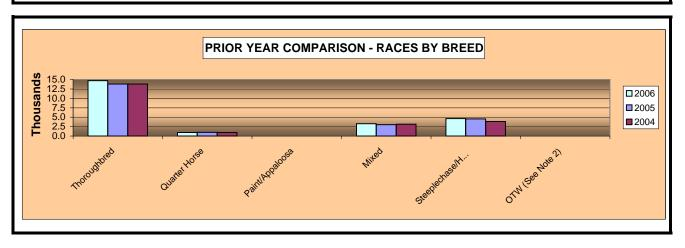
OKLAHOMA HORSE RACING COMMISSION STATISTICAL REPORT OF OPERATIONS REMINGTON PARK - THOROUGHBRED RACE MEETING PRIOR YEAR COMPARISON - NET WAGERED BY BREED AUGUST 4, 2006 THROUGH NOVEMBER 28, 2006

	2006	2005	2004	2006 to 2005 Increase (Decrease)	% Change	2005 to 2004 increase (Decrease)	% Change
Thoroughbred	\$11,798,734	\$12,157,932	\$13,992,363	(\$359,198)	-3%	(\$1,834,431)	-13%
Quarter Horse	648,578	922,965	655,816	(274,388)	-30%	267,149	41%
Paint/Appaloosa	0	0	0	0	100%	0	0%
Mixed	805,238	858,611	1,141,455	(53,373)	-6%	(282,844)	-25%
Steeplechase/Harness	359,152	462,370	472,825	(103,219)	-22%	(10,455)	-2%
OTW (See Note 2)	7,767,171	7,631,237	9,074,475	135,934	2%	(1,443,238)	-16%
NET WAGERED	\$21,378,873	\$22,033,116	\$25,336,934	(\$654,243)	-3%	(\$3,303,818)	-139



OKLAHOMA HORSE RACING COMMISSION STATISTICAL REPORT OF OPERATIONS REMINGTON PARK - THOROUGHBRED RACE MEETING PRIOR YEAR COMPARISON - NUMBER OF RACES BY BREED AUGUST 4, 2006 THROUGH NOVEMBER 28, 2006

	2006	2005	2004	2006 to 2005 Increase (Decrease)	% Change	2005 to 2004 increase (Decrease)	% Change
Thoroughbred	14,687	13,809	13,812	878	6%	(3)	0%
Quarter Horse	921	997	931	(76)	-8%	66	7%
Paint/Appaloosa	0	0	0	0	100%	0	0%
Mixed	3,274	3,030	3,154	244	8%	(124)	-4%
Steeplechase/Harness	4,630	4,550	3,847	80	2%	703	18%
OTW (See Note 2)	0	0	0	0	0%	0	0%
NET WAGERED	23,512	22,386	21,744	1,126	5%	642	3%



OKLAHOMA HORSE RACING COMMISSION STATISTICAL REPORT OF OPERATIONS REMINGTON PARK - THOROUGHBRED RACE MEETING PRIOR YEAR COMPARISON - STATISTICAL INFORMATION AUGUST 4, 2006 THROUGH NOVEMBER 28, 2006

	2006	2005	2004	2006 to 2005 Increase	%	2005 to 2004 increase	%	
	2006	2005	2004	(Decrease)	Change	(Decrease)	Change	
Net Wagered	\$21,378,872.50	\$22,033,115.60	\$25,336,934.00	(\$654,243.10)	-2.97%	(\$3,303,818)	-13.04%	
Attendance	449,170	121,739	112,773	327,431	268.96%	8966	7.95%	
Average Daily Attendance	3,839	1,541	924	2,298	149.13%	616.63	66.71%	
Number of Race Days	117	79	122	38	48.10%	(43)	-35.25%	
Number of Live Days	68	66	65	2	3.03%	1	1.54%	
Average Daily Handle	\$182,725.41	\$278,900.20	\$207,679.79	(\$96,174.79)	-34.48%	\$71,220.41	34.29%	
Average Daily Wagered Per Capita	\$47.60	\$180.99	\$224.67	(\$133.39)	-73.70%	(\$43.69)	-19.44%	
LIVE RACES Average Wagered Per Race:								
Thoroughbred	8,778.76	7,505.68	8,594.14	1,273.08	0.00%	(1,088.46)	0.00%	
Quarter Horse	0.00	0.00	0.00	0.00	0.00%	0.00	0.00%	
Paint/Appaloosa Mixed	0.00 0.00	0.00 0.00	0.00 0.00	0.00 0.00	0.00% 0.00%	0.00 0.00	0.00% 0.00%	
Steeplechase/Harness	0.00	0.00	0.00	0.00	0.00%	0.00	0.00%	
OTW	1,353.36	983.93	1,037.32	369.43	37.55%	(53.40)	-5.15%	
Average Races Per Day								
Thoroughbred	8.94	9.15	9.06	(0.21)	-2.30%	0.09	0.00%	
Quarter Horse	0.00	0.00	0	0.00	0.00%	0.00	0.00%	
Paint/Appaloosa Mixed	0.00 0.00	0.00	0	0.00 0.00	0.00% 0.00%	0.00 0.00	0.00% 0.00%	
Steeplechase/Harness	0.00	0.00	0	0.00	0.00%	0.00	0.00%	
OTW	8.94	9.15	9.06	(0.21)	-2.30%	0.09	1.01%	
SIMULCAST RACES Average Wagered Per Race:								
Thoroughbred	458.93	577.40	675.37	(118.47)	-20.52%	(97.97)	-14.51%	
Quarter Horse	704.21	925.74	704.42	(221.53)	-23.93%	221.32	31.42%	
Paint/Appaloosa	0.00	0.00	0.00	0.00	0.00%	0.00	0.00%	
Mixed	245.95	283.37	361.91	(37.42)	-13.21%	(78.54)	-21.70%	
Steeplechase/Harness	77.57	101.62	122.91	(24.05)	-23.67%	(21.29)	-17.32%	
OTW	303.19	323.06	400.07	(19.87)	-6.15%	(77.01)	-19.25%	
Average Races Per Day	400.00	107.15	100.00	(40.00)	00.040/	50.70	E4 0401	
Thoroughbred Quarter Horse	120.33 7.87	167.15 12.62	108.39 7.63	(46.82)	-28.01% -37.63%	58.76 4.99	54.21% 65.40%	
Paint/Appaloosa	0.00	0.00	0.00	(4.75) 0.00	0.00%	0.00	0.00%	
Mixed	27.98	38.35	25.85	(10.37)	-27.04%	12.50	48.37%	
Steeplechase/Harness	39.57	57.59	31.53	(18.02)	-31.29%	26.06	82.67%	
OTW	195.76	275.72	173.40	(79.96)	-29.00%	102.32	59.01%	
Federal Income Tax Withheld	\$195,293.80	\$46,572.00	\$38,957.00	\$148,721.80	319.34%	\$7,615.00	19.55%	
State Income Tax Withheld	\$11,692.50	\$7,443.00	\$6,225.00	\$4,249.50	57.09%	\$1,218.00	19.57%	

ENDNOTES

NOTE 1

Handle for guest facilities are not considered a part of the total net wagered. Intrastate guest commissions are also reported as a Host payment from another in-state racing facility.

Note 2

Wagers and number of races placed at OTW sites are not available by breed at this time.

NOTE 3

2006 unclaimed tickets will be reported in the year-end report for all tracks.

NOTE 4

City and County tax amounts represent both live and simulcast races.

NOTE 5

Race day number totals, net wagered and attendance is a compilation of on-track and OTW amounts. Therefore, care must be taken when interpreting and analyzing averages.

APPALOOSA HORSE RACING The form of horse racing in which each participating horse is an Appaloosa registered with the Appaloosa Horse Club or any successor organization and mounted by a Jockey.

ARABIAN HORSE RACING The form of horse racing in which each participating horse is an Arabian registered with the Arabian Horse Club Registry of America and approved by the Arabian Horse Racing Association of America or any successor organization, mounted by a Jockey, and engaged in races on the flat over a distance of not less then one-quarter (1/4) mile or more than four (4) miles.

ATTENDANCE Attendance at licensed Oklahoma wagering sites as reported by individual associations or fairs.

BREEDING DEVELOPMENT FUND SPECIAL ACCOUNT (B.D.F.S.A.) All monies received by the Commission for deposit in the fund as revenue received from commissions on exotic wagering as determined by Oklahoma Statutes.

BREAKAGE The odd cents by which the amount payable on each dollar wagered exceeds a multiple of ten cents.

COMMISSIONS Takeout or monies withheld from pari-mutuel wagering as prescribed by Oklahoma Statutes.

EXOTIC POOLS Means the total wagers under the pari-mutuel system on the finishing position of two or more horses on one race or on the finishing position on one or more horses for two or more races.

GUEST FACILITY An association authorized by the Commission to offer, sell, cash, redeem, or exchange pari-mutuel tickets on races being run at a host association.

HOST TRACK An association conducting a licensed pari-mutuel meeting from which authorized contests or entire performances are simulcast.

INTERSTATE Refers to between states, i.e. Wagering conducted by a betting system outside the State of Oklahoma on the results of one or more races running at an Oklahoma host association.

INTRASTATE Refers to within the State, i.e. the exchange of live racing programs between any Oklahoma racing associations for the purpose of wagering.

LICENSEE A pari-mutuel organization granted a license by the Oklahoma Horse Racing Commission to conduct pari-mutuel racing.

LOCAL TAX (CITY/COUNTY) Additional takeout designated for distribution to local municipalities. Local municipalities receive a distribution of total monies wagered at an off-track wagering facility as designated by law.

NET PAID TO PUBLIC Winnings from pari-mutuel wagers returned to the public.

NET WAGERED The Net Wagered column includes all common pool wagering accepted by Oklahoma organizational licenses on live and simulcast races.

OFF-TRACK WAGERING (OTW) Any organization licensee shall file with the Oklahoma Horse Racing Commission its plan to conduct pari-mutuel wagering at a facility or facilities located outside the organization licensee's racing enclosure.

OKLAHOMA BRED PROGRAM An accredited Oklahoma-Bred horse shall mean an Arabian, Appaloosa, Quarter, Paint, Pinto, Thoroughbred, and any other breed not otherwise specified in the Act, and which meets certain requirements.

ON-TRACK Refers to activity at the host track facility.

PAINT HORSE RACING The form of horse racing in which each participating horse is a Paint horse registered with the American Paint Horse Association or any successor organization and mounted by a Jockey.

PARI-MUTUEL A form of wagering on the outcome of horse races whereby wagers are placed into wagering pools; win, place, show, or other pools designating the finishing position of two or more horses in a race or races. When the outcome of the race or races has been declared official, wagers comprising each pool are distributed as winnings less the amounts retained as takeout: licensee, purses, host, etc.

PARI-MUTUEL SYSTEM OF WAGERING A form of wagering on the outcome of horse races in which those who wager purchase tickets of various denominations on a horse or horses.

PARI-MUTUEL TAX Tax portion of monies wagered retained by the State of Oklahoma from parimutuel wagering.

PER CAPITA Per capita, total wagers divided by total attendance.

PINTO HORSE RACING The form of horse racing in which each participating horse is a Pinto horse registered with the Pinto Horse Association of American, Inc., or any successor organization and mounted by a Jockey.

PURSES Portion of the takeout retained by horsemen from pari-mutuel wagering as determined by Oklahoma Statutes.

QUARTER HORSE RACING The form of horse racing in which each participating horse is a Quarter Horse registered with the American Quarter Horse Association or any successor organization, mounted by a Jockey, and engaged in a race on the flat.

RACE DAY A day during which horse races are conducted.

RACE MEETING The entire period of time not to exceed twenty (20) calendar days separating any race days for which an organization license has been granted to a person by the Commission to hold horse racing where a pari-mutuel system of wagering is conducted.

SIMULCAST Means audio-visual transmission of a race meeting to off-track betting systems for the purpose of accepting wagers on the results of horse racing events. May include the transmission of pari-mutuel wagering odds, amounts wagered and the payoffs of such events, and other horse racing programming relating to the racehorses or participants.

SIMULCAST DAYS Days when the organization licensee is not conducting live racing, the licensee may accept wagers on the results of not more than six out-of-state full racing programs.

STATE AUDITOR FEE The State Auditor and Inspector receives one-tenth of one percent (1/10th of 1%) of total monies wagered at the racing enclosure on out-of-state simulcast races as well as OTW facilities on all races.

THOROUGHBRED HORSE RACING The form of horse racing in which each participating horse is a Thoroughbred horse registered with The Jockey Club or any successor organization, mounted by a Jockey, and engaged in races on the flat.

UNCLAIMED TICKETS Tickets must be cashed within sixty (60) days after their purchase. Any unclaimed proceeds will be deposited into the Oklahoma Breeding Development Fund Special Account on a calendar quarterly basis.

WIN, PLACE, SHOW (WPS) The total wagers under the pari-mutuel system on any horse in a particular race to finish first, second, or third.



OFFICE OF THE STATE AUDITOR & INSPECTOR 2300 NORTH LINCOLN BOULEVARD, ROOM 100 OKLAHOMA CITY, OKLAHOMA 73105-4896 405-521-3495

WWW.SAI.STATE.OK.US